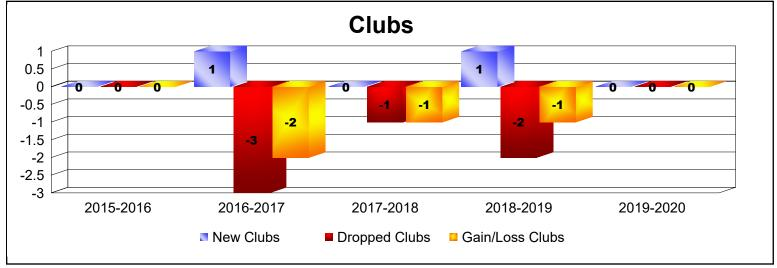
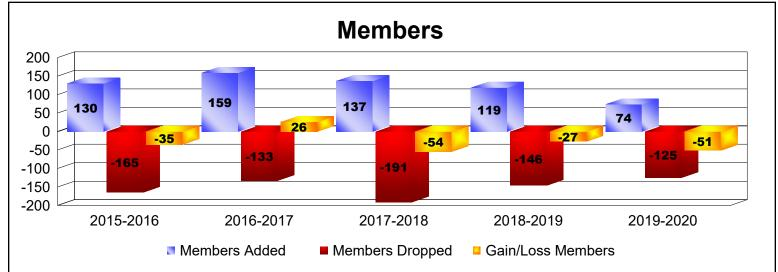
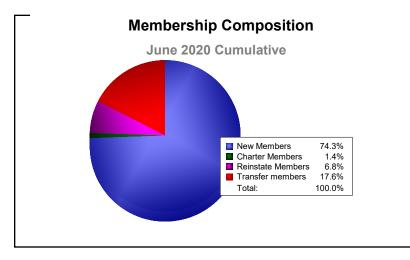
District A 1

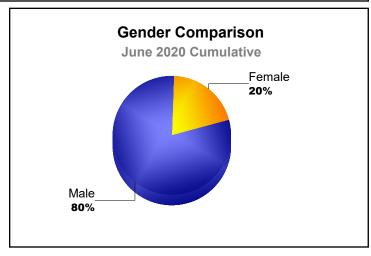
As of June 2020 Cumulative

Year	New Clubs	Dropped Clubs	Gain/ Loss Clubs	New Members	Charter Members	Reinstate Members	Transfer Members	Total Member Added	Total Members Dropped	Gain/ Loss Members
2015-2016	0	0	0	112	2	4	12	130	-165	-35
2016-2017	1	-3	-2	123	22	7	7	159	-133	26
2017-2018	0	-1	-1	109	4	3	21	137	-191	-54
2018-2019	1	-2	-1	82	24	8	5	119	-146	-27
2019-2020	0	0	0	55	1	5	13	74	-125	-51
Average	0	-1	-1	96	11	5	12	124	-152	-28









MBR0065 Page 1 of 1 7/7/2020 3:47:33AM